

Operations Manual and Standard Operating Procedures

Updated January 2023

Pacific Northwest Emergency Management Arrangement

This document updates and supersedes all previous editions. Any alteration, editing, revision, reproduction or otherwise use for purposes other than official PNEMA business without express permission is strictly prohibited.

This Page Intentionally Left Blank

RECORD OF REVISIONS

Change	Date	Contents of Change	Initials
No.	Revised		
1	1/8/2023	Change REQ-A to RSA and updated procedures (page 13&14)	GFG
2	1/19/2023	Updated points of contact	GFG

This Page Intentionally Left Blank

TABLE OF CONTENTS

INTRODUCTION	8
SECTION I – ORGANIZATION AND RESPONSIBILITIES	8
 A. The PNEMA Executive Task Force 1. The ETF Chair 2. The ETF Chair-Elect 3. Member States/Provinces 	9 9 9 9
B. The International Coordination Group	9
C. The Advanced Team (A-Team)	10
SECTION II – STANDARD OPERATING PROCEDURES	10
A. Member Signatory Duties and Responsibilities	10
 B. Requesting PNEMA Assistance 1. Requesting Jurisdiction Responsibilities 2. International Coordination Group Responsibilities 3. Assisting Jurisdiction Responsibilities 	12 12 12 12
C. Procedures for Executing the Resource Support Agreement (RSA) RSA Part I RSA Section II RSA Amendment	13 Error! Bookmark not defined. Error! Bookmark not defined. 14
 D. PNEMA Coordination and Control International Coordination Group (ICG) Operational Responsibilities Mobilization and Deployment of PNEMA Coordinating Teams Duties of the Mutual Aid Branch (to include A-Team) Demobilization of PNEMA Coordination Components Post-Deployment Survey 	14 14 15 16 16
SECTION III – REIMBURSEMENT	16
A. Guidelines for Reimbursement Reimbursement Considerations	16
 B. Types of Reimbursable Costs Examples of Reimbursable Costs Examples of Non-Reimbursable Costs PNEMA Reimbursement Documentation The Reimbursement Package and Authorized Representative Responsibilities 	17 18 19 20 20
APPENDICES Appendix A - Definitions, Terms, and Acronyms Appendix B – PNEMA Public Law & Annexes	22 22 26

Appendix C – PNEMA Executive Task Force Governance Protocols	44
Appendix D – Advanced Team (A-Team) Resource Typing Structure	46
Appendix E – Mobilization Checklist	48
Appendix F – Personnel Information Form	52
Appendix G – Demobilization Checklist	53
COMMON RESPONSIBILITIES	54
THE A-TEAM SHALL	54
ALL DEPLOYED PERSONNEL AND/OR RESOURCES SHALL	54
Appendix H – Demobilization Roster	56
Appendix I – Resource Support Agreement (RSA)	57
Appendix J – Authorization to Proceed	66
Appendix K - Reimbursement Form R-1	Error! Bookmark not defined.
Appendix L – Reimbursement Form R-2	67
Appendix M – Post Deployment Survey	69
Appendix N - PNEMA Authorized Representatives and Designated Contacts	66

ENCLOSURE

PNEMA forms

- Mobilization Checklist
- Personnel Information Form
- Demobilization Checklist
- Resource Support Agreement (RSA) Excel Workbook
- Authorization to Proceed Template
- Reimbursement Form R-1
- Reimbursement Form R-2
- Post Deployment Survey

This Page Intentionally Left Blank

INTRODUCTION

The 2023 Pacific Northwest Emergency Management Arrangement (PNEMA) Operations Manual and Standard Operating Procedures contain:

- The official policy and procedures for the implementation and administration of the PNEMA system.
- Information on conducting emergency response and recovery operations on behalf of PNEMA Member States/Provinces pursuant to the Arrangement.
- Reimbursement guidelines in accordance with Member States/Province/Territory Standard Operating Procedures.

The Operations Manual and Standard Operating Procedures is divided into four sections:

Section I – Organization and Responsibilities

Section I describes the organizational structure and specific responsibilities and functions of the various coordinating elements.

Section II – Standard Operating Procedures

Section II describes the Standard Operating Procedures for requesting and providing assistance. Section II establishes the span of control for command, coordination, and control of the Area of Operations (AO) whenever PNEMA is activated. This section also illustrates integration within the National Incident Management System (NIMS) operational concepts, and describes both mobilization and demobilization procedures.

Section III – Reimbursement

Section III establishes policies and procedures for PNEMA mission reimbursements.

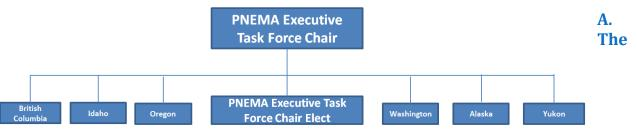
Section IV – Appendices

Section IV contains the various supporting documents, checklists, operational, and reimbursement forms referred to throughout the Operations Manual.

This Operations Manual and Standard Operating Procedure is reviewed annually by the PNEMA Executive Task Force and revised as needed. This document is intended for use as the "go to" book for obtaining PNEMA direction and guidance. All PNEMA Member States, Province or Territory Authorized Representatives, Designated Contacts, and other signatory level personnel should become familiar with PNEMA policies and procedures for timely PNEMA implementation and deployment.

SECTION I – ORGANIZATION AND RESPONSIBILITIES

Section I describes the components of governance, general responsibilities, functions, and duties for each PNEMA organizational component, as shown below.



PNEMA Executive Task Force

The PNEMA Executive Task Force (ETF) conducts the day-to-day activities of the Western Regional Emergency Management Advisory Committee (WREMAC). The ETF is comprised of one voting member from each organizational component. The PNEMA Governance Protocols are detailed in Appendix C.

The composition of leadership and duties of the ETF is as follows:

- 1. The ETF Chair
 - Manages and conducts all ETF meetings, directs the activities of the International Coordination Group
 - Resolves any policy or procedural issues that arise during activations and implementation of PNEMA operations.
 - Serves a two-year term commencing with election at the WREMAC Annual Conference (usually held in June or July).
 - Is elected by the members of the ETF.
 - Establishes command and control structure for PNEMA activities.
 - Maintains the PNEMA concept of operations as a function of the emergency management system.
 - ETF Chair Rotation Washington, Oregon, Yukon Territory, Idaho, Alaska, and British Columbia.

2. The ETF Chair-Elect

• The ETF Chair-Elect is assigned duties by the ETF Chair and becomes the ETF Chair at the conclusion of the term of office of the current Chair.

3. Member States/Provinces

- Alaska
- British Columbia
- Idaho
- Oregon
- Washington
- Yukon

B. The International Coordination Group

1. The International Coordination Group (ICG) is the operational arm of PNEMA, and is responsible for the oversight of all PNEMA emergency response and recovery

operations. Serving as Team Leader of the ICG is a duty of the Chair of the PNEMA Executive Task Force. The ICG is the initial point-of-contact for an affected jurisdiction when activation of the PNEMA system is anticipated or warranted.

- 2. The ICG ensures operational procedures are followed, coordinating teams are adequately staffed, and timely status reports on PNEMA deployments are issued. In coordination with other ETF members, the ICG resolves any policy or procedural issues during the activation and implementation of PNEMA functions within the emergency management systems' command and control structure.
- 3. Additional response operations functions and standard operating procedures for the ICG are contained in Section II of this manual.

C. The Advanced Team (A-Team)

A coordinating team deployed to an affected States, Province or Territory is referred to as an A-Team. The purpose of the A-Team is to assist the Requesting States, Province or Territory in the coordination of assistance from one or more Member States, Province or Territory to another under the Arrangement. Standard Operating Procedures for the A-Team are contained in Section II.

The use of an A-Team is not always required to request or provide assistance. The decision to stand up an A-Team is generally made when an incident has exceeded the Mutual Aid Branch capabilities of the Logistics Section, under the Incident Command System.

SECTION II – STANDARD OPERATING PROCEDURES

Section II establishes the responsibilities for each PNEMA Member Signatory and the Standard Operating Procedures, operational levels, coordination, and span of control for requesting, providing, receiving, mobilizing, and demobilizing PNEMA assistance as described below.

A. Member Signatory Duties and Responsibilities

- Formulate internal procedural plans and programs and be prepared to request interjurisdiction mutual aid or provide it to other Member States, Province or Territory. By following the guidelines provided in this section PNEMA members will be better prepared to request or provide assistance.
- 2. Establish internal procedures for notifying, requesting, and receiving assistance under the Arrangement 24/7.
- 4. Implement process for utilizing local jurisdiction-owned resources and other resources to fill both intra-jurisdiction and PNEMA requests.
- 5. Establish pre-deployment briefing process/checklist for personnel assigned PNEMA missions in another jurisdiction.
- 6. Develop procedures for transitioning PNEMA duties back to the ICG or the Requesting jurisdiction following demobilization of resources and return to normal conditions.

- Designate a sufficient number of Authorized Representatives (AR) and Designated Contacts (DC) (defined in Appendix A – Definitions, Terms, & Acronyms) to implement PNEMA. A current listing of ARs and DCs can be found in Appendix N.
- Designate and train at least two qualified personnel from emergency management or other agencies or disciplines—to function as an A-Team within their own jurisdiction's Emergency Operations Center (EOC) or to deploy to another jurisdiction's EOC as a requested A-Team on 24-hours' notice for a minimum deployment of seven (7) days.
- 9. Follow the "typing" Structure (shown in Appendix D Advanced Team Resource Typing Structure) when requesting and deploying A-Team assets.
- 10. Ensure assistance brokered by PNEMA personnel is on the behalf of Member Jurisdictions and agree to abide by the PNEMA procedures for providing, receiving, and reimbursing for assistance.
- 11. Anticipate assisting Mutual Aid Branch support by preparing adequate workspace and logistics support for personnel deployed to their provincial or jurisdictional EOC or other duty station.
- 12. Establish Mutual Aid Branch workspace location and document in the jurisdiction's EOC organization chart and floor plan.
 - Workspace should consist of computer with internet and email capability, telephones, and access to scanner, fax, and printer.
 - If a Member jurisdiction uses a particular operations management software (i.e., E-Team, Web EOC, etc.), personnel familiar with the Requesting Jurisdiction's computer information and mission tracking system software should be accessible to train the Mutual Aid Branch members on use of the system upon arrival.

B. Requesting PNEMA Assistance

Any Member jurisdiction may request PNEMA assistance at any time. When a Member jurisdiction needs assistance from other Signatories, the Authorized Representative (AR), will initiate the PNEMA procedures for requesting assistance. The Resource Support Agreement (RSA) form is the official agreement for mutual aid. The RSA is not valid until it is signed by both PNEMA Authorized Representatives of the Requesting and Assisting jurisdictions; at which time it becomes a legal binding contract.

INITIAL ACTIVIATION OF THE PNEMA PROCESS

1. Requesting Jurisdiction Responsibilities

- Verifies the need for assistance (personnel, equipment, etc.).
- Contacts the International Coordination Group for assistance, if needed.
- Sends email notification, if able, to selected jurisdictions requesting needed resources.

2. International Coordination Group Responsibilities

- Establishes communications with the Requesting State/Province to determine the need for A-Team personnel.
- Schedule daily, or as required, conference calls with PNEMA leadership and the Requesting jurisdiction.
- Catalog a list of resources being offered by Member Signatories.

3. Assisting Jurisdiction Responsibilities

- Upon receipt of the RSA form, the Assisting Jurisdiction's key PNEMA personnel confirm the availability of the resources being requested.
- Upon verbal approval by the Assisting Jurisdiction Authorized Representative, the Assisting Jurisdiction key personnel may notify the Requesting Jurisdiction that they have the requested resource(s) and have authorization to move forward with a RSA.
- Assisting Jurisdiction provides cost estimates, as outlined in Section II of the RSA and submits to Requesting Jurisdiction for approval and receipt of Mission Authorization.

C. Procedures for Executing the Resource Support Agreement (RSA)

- PNEMA allows for Member Signatories to request and provide assistance verbally and in writing. Verbal agreements made between Authorized Representatives must be confirmed by completing the RSA form within 30 days of the verbal request.
- 2. An Authorized Representative or Designated Contact must be involved in all aspects of the Request for Assistance process.
- 3. Requesting and Assisting Jurisdictions' Designated Contacts are encouraged to use clear and concise communication to clarify and understand the request and offer.
 - Direct coordination among Requesting and Assisting Jurisdiction program managers, Emergency Support Function (ESF) counterparts, operations personnel, or others who are ultimately engaged in using or proving the specific resource is essential.
- 4. The RSA Form has two sections:

o Section I contains the Request and Offer, and is completed by the Requesting PNEMA member

o Section 2 is the Acceptance of the Offer, and is completed by the Assisting PNEMA member

RSA Amendment

• Many factors may necessitate an amendment to the RSA including the following:

- An increase in estimated costs. Deviations can result from the realization of unexpected costs during the mission, underestimated mission costs during the request/offer phase or changes to meal/lodging provisions
- Extending the timeframe of the mission if a team is asked to stay longer than the original mission dates

• Should the actual mission costs significantly deviate above or below the original estimates, it is recommended states amend the RSA. Note: When costs significantly deviate above the original estimates, it is recommended that the Assisting State perform a reasonable cost analysis to determine whether the increase should be considered allowable (see section on reasonable costs)

• The Requesting or Assisting Members can add an amendment. Both the Requesting and Assisting Members will update the data fields within the request and offer. The amendment will be completed in the same way as the original RSA by obtaining the signatures of the Requesting and Assisting State PNEMA Authorized Representatives on the appropriate sections and uploading them. Both sections of the RSA amendment must be completed for the amendment to be legally binding.

PNEMA Coordination and Control

The International Coordination Group (ICG) exercises overall coordination and control of all activations of the PNEMA system.

International Coordination Group (ICG) Operational Responsibilities

- 1. Depending on the size or complexity of an event and/or the requirements for operational Span of Control, the ICG may be asked by a Requesting Jurisdiction to deploy Mutual Aid Branch assistance with acquiring PNEMA resources.
- 2. The ICG will, in coordination with other Executive Task Force members, resolve any problematic policy or procedural issues during the activation and implementation of PNEMA.
- 3. If the ICG chain of command should be rendered inoperative for any reason the line of succession is as follows:
 - First: State/Province of ETF Immediate Past International Coordination Group
 - Second: State/Province of Successor ETF to International Coordinating Group (State/Province of the ETF Chair-elect)

Mobilization and Deployment of PNEMA Coordinating Teams

1. When PNEMA is activated and assistance is requested by an affected PNEMA Member State/Province, the ICG may coordinate with other Member jurisdictions

on behalf of an affected Member jurisdiction and arrange for mobilization and deployment of Mutual Aid Branch assistance to a Requesting Member's EOC.

- The Mutual Aid Branch will coordinate, as needed, with the Department of Homeland Security/Federal Emergency Management Agency or Public Safety Canada regarding any federal assistance being provided in order to reduce redundant effort and ensure rapid deployment of needed resources to the affected Member Jurisdiction.
- The Mutual Aid Branch may include an A-Team however the team composition is wholly dependent on the Requesting Jurisdiction and the requirements of the incident or event.

Duties of the Mutual Aid Branch (to include A-Team)

- 1. Assist the Requesting Jurisdiction in requesting resources.
- 2. Populate and coordinate execution of Resource Support Agreement (RSA) forms.
 - Neither the Mutual Aid Branch or requested A-Teams have the authority to authorize or execute a RSA, prioritize, allocate resources, or obligate jurisdiction funds. The authority for these actions remains with the Requesting and Assisting Jurisdiction's Authorized Representatives.
- 3. Contact other Member States, Province, or Territory Signatories by broadcasting an email message or telephone to acquire resource support.
- 4. Seek alternative solutions to secure the needed resource, such as private contracting, additional mutual aid agreements, or as a federal mission if a requested resource is depleted and cannot be met through PNEMA.
- 5. Document offers of assistance in response to specific requests in order as received.
 - In cases of numerous offers for the same resource, the Requesting Jurisdiction will decide which offers to accept.
- 6. Coordinate with the Requesting Jurisdiction's PNEMA Designated Contact and PNEMA Coordinator throughout the deployment.
- 7. Integrate activities with the Requesting State/Province's Emergency Operations Center/Incident Command System organizational procedures.
- 8. Monitor and assist PNEMA personnel deployed from other jurisdictions, providing logistical and technical support as requested.
- 9. Document and track resources/missions requested and assigned.
- 10. The Logistics Section Chief in each Requesting Jurisdiction EOC will maintain all mission related records.
 - The Mutual Aid Branch ensures all official records are maintained, saved to an external storage device, and a copy of the files handed off to the Designated Contact at mission closure.

- 1. Official completed RSA forms and amendments (if applicable)
- 2. Status reports
- 3. Summary report of each conference call
- 4. Copies of e-mail messages among participating jurisdictions
- 5. Staffing document for all PNEMA-deployed personnel
- 6. Jurisdiction EOC Situation Reports
- 7. A summary record of all other non-PNEMA resources (federal and jurisdictional) provided to the Requesting Jurisdiction from outside the jurisdiction
- Follow the Demobilization Checklist (Appendix G) and Roster (Appendix H) to ensure the safe return all deployed resources (personnel and equipment) to their home jurisdiction in a timely manner

Demobilization of PNEMA Coordination Components

- As the incident de-escalates, coordinating teams may begin planning to demobilize using the Demobilization Roster (Appendix H) and Demobilization Checklist (Appendix G).
- 2. Once the Mutual Aid Branch demobilizes the Requesting Jurisdiction, with assistance as needed from the ICG, will assume PNEMA functions until closeout of the event.
- 3. The original records will remain with the Requesting Jurisdiction, with a copy of the electronic files provided by the Mutual Aid Branch on an external storage device.
- 4. When the incident is closed out the Requesting Jurisdiction will remand all PNEMA activities back to the ICG and make copies of all files related to PNEMA deployments available.

Post-Deployment Survey

All Coordinating Team Leaders, at the discretion of the PNEMA ETF Chair, will coordinate with the ICG to conduct a PNEMA Post-Deployment Survey (Appendix M) in preparation for an after-action review. The results of the survey will be used to evaluate and make recommendations for improvement to PNEMA processes.

SECTION III – REIMBURSEMENT

A. Guidelines for Reimbursement

Reimbursement Considerations

1. Article IX of Annex B provides that, "... any Signatory rendering aid in another Signatory pursuant to this arrangement shall, if requested, be reimbursed by the Signatory

receiving such aid for any loss or damage to or expense incurred in the operation of any equipment and the provision of any service in answering a request for aid and for the costs incurred in connection with those requests. An aiding Signatory may assume in whole or in part such loss, damage, expense, or other cost, or may loan such equipment or donate such services to the receiving signatory without charge or cost. Any two or more-party signatories may enter into supplementary agreements establishing a different allocation or costs among those signatories. Benefits under Article VIII are not reimbursable under this provision".

- 2. The RSA can be used to convey reimbursable costs and resources being provided free of charge.
- 3. All Member States, Province or Territory Signatories must recognize the sovereignty of each Member State, Province or Territory to the Arrangement and that the process for PNEMA missions and reimbursement varies in each.
- 4. Accurate documentation, preparation, and submission of documentation of mission/resource expenditures will expedite the reimbursement process.
- 5. All Member States, Province or Territory Signatories must develop an internal process for receiving and sending PNEMA assistance, including the timely preparation and review of claims for reimbursement.
- 6. All Member States, Province or Territory Signatories are responsible for training emergency management staff and other organization representatives which may deploy resources in support of a PNEMA request.
- This training should explain the PNEMA request process, including how the reimbursement process operates and what documentation will be required to support a reimbursement claim.
- 8. If needed, the Member States, Province or Territory PNEMA Authorized Representatives may be engaged to resolve any discrepancies.
- 9. Timely processing of required documentation and reimbursement of all parties involved is critical to successful mutual aid, budgetary management and future PNEMA deployments.

B. Types of Reimbursable Costs

- 1. PNEMA was intended to provide reimbursement for actual costs incurred during the execution of the request described in the RSA.
- 2. All actual deployment costs incurred to support the request, as defined in the RSA, and as amended, are eligible for reimbursement.
- 3. The RSA form is a legally binding contract between the Signatories. Efforts to capture all mission/resource costs should be taken and RSAs should be amended as events change to capture all relevant information.

Examples of Reimbursable Costs

- 1. Personnel Costs
 - Regular time salary, overtime salary, and fringe benefits calculated at the regular rate utilized by the Assisting Jurisdiction, political subdivision, or other entity within the Assisting Jurisdiction.
- 2. Travel Costs
 - Airfare (unless direct billed to the providing entity).
 - Ground transportation costs such as:
 - a. Rental vehicles and fuel
 - b. Taxi or shuttle
 - c. Parking fees
 - d. Toll fees
 - e. Government-owned vehicle mileage (may not charge for both a permile rate and the cost of gasoline).
 - f. Personally-owned vehicle mileage (may not charge for both a per-mile rate and the cost of gasoline).
 - Lodging (unless direct billed to the providing entity).
 - Meals not otherwise provided by entities of the Requesting Jurisdiction.
 - All of the travel costs will be calculated according to the policies of the Assisting Jurisdiction or the Assisting Jurisdiction's political subdivision or other entities within the Assisting Jurisdiction providing assistance.
 - For example, some jurisdictions utilize a widely adopted per diem rate maintained by the U.S. General Services Administration, found at <u>http://www.gsa.gov</u> while others may reimburse for actual travel costs supported by receipts.
 - b. Jurisdiction policy documentation should accompany the reimbursement package.
- 3. Equipment Costs
 - Maintenance and operating costs necessary to operate equipment, vehicles and machinery required to perform the resource request described in the RSA form.
- 4. Commodity Costs
 - Consumables, supplies and materials used for the request as described in the RSA form.
- 5. Other Costs

- Reasonable costs to repair or replace equipment damaged during deployment while performing assigned mission described in the RSA.
 - a. These costs should take into consideration the depreciated value of the equipment and any insurance coverage available for the damage or loss.
- Costs relating to decontamination of equipment and cleaning of personal protective equipment used in performing the mission as described in the RSA.
- Costs of purchasing and transporting supplies by Assisting Jurisdiction as requested by the Requesting Jurisdiction (and approved in the RSA).
- Reasonable costs for maintenance of equipment to pre-disaster condition.
- Replacement costs.
 - a. All damaged, destroyed, totaled, contaminated, or otherwise unusable items that were used on an official fully executed PNEMA mission (uniform, turn out gear, etc.) should be considered as replacement and should be documented as such.
 - b. Further, these items should be reported as damaged, as soon as it is identified so proper record keeping can take place.

Examples of Non-Reimbursable Costs

- Administrative costs associated with pre-deployment and post-deployment functions, or other costs incurred by Assisting Signatories in responding to PNEMA requests, unless otherwise mutually agreed upon by each party and stipulated in the RSA, are not eligible for reimbursement. PNEMA was intended to provide reimbursement for actual costs incurred during the deployment of resources as described in Form RSA.
- Replacement Costs While damaged, destroyed, totaled, contaminated, or otherwise unusable items that were used on an official fully executed PNEMA mission (uniform, turn out gear, etc.) should be considered as replacement, replacement of items prior to the deployment is not eligible.
- 3. Costs for alcohol, tobacco, toiletries, or similar personal items are not eligible for reimbursement.
- 4. Costs incurred by an entity that self-deployed without an approved Authorization to Proceed, either verbal or in writing, by the requesting member's authorized representative.
- 5. Costs for items not specified or indicated in the RSA, unless otherwise deemed justifiable by the Requesting Jurisdiction at a later date and supported by appropriate documentation in the reimbursement package and as accepted by the State, Province or Territory's PNEMA Authorized Representative.

PNEMA Reimbursement Documentation

- If tasked to perform the mission described in the RSA, the actual costs incurred by an assisting agency, political subdivision, or other entities fulfilling the resource request as described in the RSA will be entered on a Reimbursement Form R-2 (Appendix L) for each completed RSA.
 - Costs entered on each Intrastate/Province/Territory Reimbursement Form R-1 will then be totaled by category and entered on Reimbursement representing the total costs for each completed RSA.
- 2. These costs must be supported with such backup documents to include but not limited to:
 - Copy of fully executed RSA and amendments (if applicable)
 - Timesheets
 - Work records
 - Payroll documents
 - Travel expense reports/vouchers
 - Jurisdiction warrants/checks
 - Receipts or invoices for purchased goods
 - Other similar documents evidencing costs incurred
- 3. The Assisting Jurisdiction may, depending on applicable jurisdiction law and regulation:
 - Reimburse the resource provider for all approved expenses shown on the Reimbursement Form R-2 within a reasonable timeframe mutually agreed upon by both parties and enter those costs on a Reimbursement Form R-1 (Appendix K) and submit to the Requesting Jurisdiction for reimbursement, or
 - Attach the Reimbursement Form R-1 and supporting documents and forward to the Requesting Jurisdiction instructing the Requesting Jurisdiction to issue remittance in the name of the resource provider through the Assisting Jurisdiction.
 - a. Upon receipt of the payment from the Requesting Jurisdiction, the Assisting Jurisdiction should attach a copy of payment to the reimbursement package; file a copy and forward payment to the resource provider.

The Reimbursement Package and Authorized Representative Responsibilities

1. The reimbursement package should contain a copy of the fully executed RSA, Authorization to Proceed, and associated documentation to include:

- A cover letter from the Assisting Jurisdiction's Authorized Representative describing special instructions for remitting payment to the Assisting Jurisdiction
- Any special cost coding requested and IRS or Employer Tax I.D. number of the Assisting Jurisdiction entity
- The name and contact information of the Assisting Jurisdiction person responsible for compiling the reimbursement package
- Any other information relevant to payment
- 2. The Assisting Jurisdiction Authorized Representative should review and authenticate all documents included in the reimbursement package to ensure all costs are justifiable prior to signing the cover letter and forwarding to the Requesting Jurisdiction.

APPENDICES

Appendix A - Definitions, Terms, and Acronyms

Advance-Team (A-Team) – An A-Team normally consists of two persons from any Member Jurisdiction who are knowledgeable about and prepared to implement PNEMA procedures in their own Jurisdiction or any other Member Jurisdiction. At the request of a Member Jurisdiction, an A-Team is deployed to the Requesting Jurisdiction's EOC to facilitate PNEMA requests and assistance between Member Jurisdictions. The A-Team assists the Requesting Jurisdiction with requests for assistance, tracks the location and status of the assistance accepted and deployed to the Requesting Jurisdiction's locations, and assists the deployed personnel as needed and required while they are deployed.

Area of Operations (AO) – The geographical area for which a event or incident is affected. For example, a jurisdiction is the AO for a Signatory Emergency Management (EM) organization. A federal region can consider one or more jurisdictions within that region as being in their AO. PNEMA personnel deployed to a local area would refer to that area as their AO.

Assisting Signatory – An Assisting Signatory is any PNEMA Member Jurisdiction providing assistance to another Member Jurisdiction requesting aid using the PNEMA Resource Support Agreement (RSA) process. Once a Member Jurisdiction duly executes the RSA with a Requesting Jurisdiction, that Member Jurisdiction is referred to as an Assisting Jurisdiction until the terms of the RSA have been completed and the resources being provided have been demobilized.

Authorized Representative (AR) – The Authorized Representative is the person empowered to obligate jurisdiction resources and expend jurisdiction funds for PNEMA purposes. In a Requesting Jurisdiction, the AR is the person who is legally empowered under Article III (2) of PNEMA Annex B to initiate a request for assistance under PNEMA. In an Assisting Jurisdiction, the AR is the person who can legally approve the response to a request for assistance. Signatory Emergency Management Directors are automatically Authorized Representatives. The director can delegate this authority to other EM officials within the organization as long as they possess the same obligating authority as the director. See Appendix J for a list of Authorized Representatives for each Member Signatory.

Broadcast – A PNEMA Broadcast sends PNEMA key personnel (as designated by the Signatory Emergency Management Agency Director) an email when a request for assistance or other important information requires dissemination/sharing. It is the primary means used to alert PNEMA Signatories of an impending or occurring emergency event or request.

Debrief – Is collaboration between members where information is exchanged on aspects of the request (such as personnel well-being, experience, etc.).

Demobilization – This is the process of releasing resources (personnel or equipment) when the mission is completed or the resource is no longer needed to support a specific mission within an incident/ event. The process involves debriefing personnel, or inspecting/repairing

equipment, returning issued equipment, completing and submitting required paperwork, arranging return travel, and tracking released assets back to their home duty station in the Assisting Jurisdiction in a safe and timely manner.

Designated Contact (DC) – This person is very familiar with the PNEMA process, serves as the point-of-contact for PNEMA in their jurisdiction, and can discuss the details of a request for assistance. The DC is not usually legally empowered to initiate a PNEMA request or authorize PNEMA assistance without direction from a superior. See Appendix J for a list of Authorized Representatives for each Member Signatory.

Emergency Operations Center (EOC) – EOCs are the locations from which the coordination of information and resources to support incident/event activities takes place.

Emergency Support Function (ESF) – ESFs serve as the primary operational-level mechanism to provide assistance and deliver a broad range of technical support and other services.

International Coordination Group (ICG) – The ICG is comprised of members from the jurisdiction of the Chair of the PNEMA Executive Task Force. They are the international PNEMA point-of-contact during normal day-to-day, non-emergency periods. The ICG is prepared to activate PNEMA on short notice by coordinating with the PNEMA Authorized Representatives or Designated Contacts of the other Member Jurisdictions.

Joint Field Office (JFO) – The JFO is a facility used to house state, federal, and volunteer agency personnel who administer state and federal recovery assistance programs and manage recovery operations within each state declared a major disaster by the President of the United States (POTUS).

Mission – A mission under PNEMA becomes an official mission once all appropriate sections of the RSA have been duly executed by the Authorized Representatives of the Requesting and Assisting Jurisdiction(s).

National Incident Management System (NIMS) – The system used to conduct incident management as specified in Homeland Security Presidential Directive (HSPD)-5. NIMS established a national standard methodology for managing emergencies and ensure seamless integration of all local, signatory, and federal assets into the system.

Point-of-Contact (POC) – This person or entity is the main contact.

PNEMA – The Pacific Northwest Emergency Management Arrangement is an inter-jurisdiction agreement that enables entities to provide mutual assistance to one another.

PNEMA Executive Task Force (ETF) – The ETF, under the leadership of the Chair, is responsible for managing the day-to-day programmatic activities on behalf of the Member Signatories to ensure that the PNEMA system, including the Governance Protocols and Operations Manual, is

maintained in a current state of readiness. The ETF is comprised of the Chair, Chair-elect, and a Representative from each member province or state.

PNEMA Member Signatory – The term applies to the state of Alaska, the province of British Columbia, the state of Idaho, the state of Oregon, the state of Washington, and the Yukon Territory. Note: The term "jurisdiction" is also used in lieu of the term "signatory".

Providing Entity (PE) – Any local government political sub-division, organization, or jurisdiction agency of an Assisting Jurisdiction, other than the jurisdiction emergency management organization, that is providing a PNEMA requested resource on behalf of the Assisting Jurisdiction to fulfill an official PNEMA RSA resource request requirement. (Members must be temporary agents of the jurisdiction inclusive of private sector resources.)

Reimbursement – The process of submitting documented eligible costs by an Assisting Jurisdiction to a Requesting Jurisdiction in order to receive financial compensation for providing assistance specified in the RSA.

Reimbursement 1 Form (R-1) – The form used to summarize the costs of all inter-jurisdiction assistance requested and provided by an Assisting Jurisdiction. A single R-1 should be completed and submitted to the Requesting Jurisdiction by each Assisting Jurisdiction that provided assistance. A copy of the R-1 Form is included in Appendix H.

Reimbursement 2 Form (R-2) – The form used to summarize the costs of all intra-jurisdiction assistance requested and provided by an agency, municipality, county or other organization within a jurisdiction providing assisting to another jurisdiction under PNEMA. A single R-2 should be completed and submitted to the Assisting Jurisdiction for each agency, municipality, county or other organization who provided assistance. A copy of the R-2 is included in Appendix I.

Resource Support Agreement (RSA) – The PNEMA RSA is used to officially request assistance, offer assistance, and accept assistance. The use of the single form simplifies and streamlines the paperwork necessary to request and receive assistance from Member Jurisdictions. It is important to remember that when duly executed by the Authorized Representative of the Requesting and Assisting Jurisdiction(s), the RSA becomes a legally binding agreement between the Requesting and Assisting Jurisdiction(s) under PNEMA. A copy of the RSA Form is enclosed in Appendix G.

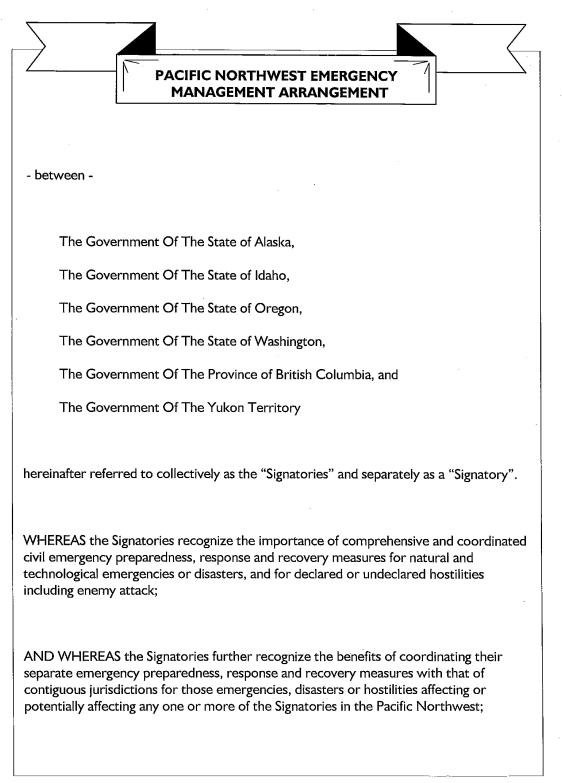
Requesting Jurisdiction (Signatory) – Any PNEMA Member Jurisdiction that has requested inter-jurisdiction assistance using any of the systems established by PNEMA.

Resource Typing – The method employed to categorize and describe the resources that are commonly exchanged in disaster via mutual aid, by capacity or capability of a resource's components (i.e., personnel, equipment, and training).

Situation Report (SITREP) – The status report that details the current emergency operation and the response to that emergency event. The purpose of the SITREP is to ensure that all parties involved develop a good common operating picture of the incident/event.

Western Regional Emergency Management Advisory Committee (WREMAC) – This committee was established to promote emergency management coordination and preparedness at regional levels and to compliment the work of the Canadian Province of British Columbia and Yukon Territory; U.S. states Alaska, Idaho, Oregon and Washington; and FEMA Region X.

Appendix B – PNEMA Public Law & Annexes



AND WHEREAS the Signatories further recognize that regionally-based emergency preparedness, response and recovery measures will benefit all jurisdictions within the Pacific Northwest, and best serve their respective national interests in cooperative and coordinated emergency preparedness as facilitated by the Consultative Group on Comprehensive Civil Emergency and Management established in the Agreement Between the Government of The United States of America and the Government of Canada on Cooperation and Comprehensive Civil Emergency Planning and Management signed at Ottawa, Ontario, Canada on April 28, 1986;

NOW THEREFORE, it is hereby agreed by and between each and all of the Signatories hereto as follows:

Advisory Committee

I. An advisory committee named the Western Regional Emergency Management Advisory Committee (W-REMAC) shall be established which will include one member appointed by each Signatory.

2. The W-REMAC will be guided by the agreed upon Terms of Reference—Annex A.

Principles of Cooperation

3. Subject to the laws of each Signatory, the following cooperative principles are to be used as a guide by the Signatories in civil emergency matters which may affect more than one Signatory:

a) The authorities of each Signatory may seek the advice, cooperation or assistance of any other Signatory in any civil emergency matter.

b) Nothing in the arrangement shall derogate from the applicable laws within the jurisdiction of any Signatory. However, the authorities of any Signatory may request from the authorities of any other Signatory appropriate alleviation of such laws if their normal application might lead to delay or difficulty in the rapid execution of necessary civil emergency measures.

c) Each Signatory will use its best efforts to facilitate the movement of evacuees, refugees, civil emergency personnel, equipment or other resources into or across its territory, or to a designated staging area when it is agreed that such movement or staging will facilitate civil emergency operations by the affected or participating Signatories.

d) In times of emergency, each Signatory will use its best efforts to ensure that the citizens or residents of any other Signatory present in its territory are provided emergency health services and emergency social services in a manner no less favorable than that provided to its own citizens.

e) Each Signatory will use discretionary power as far as possible to avoid levy of any tax, tariff, business license or user fees on the services, equipment and supplies of any other Signatory which is engaged in civil emergency activities in the territory of another Signatory, and will use its best efforts to encourage local governments or other jurisdictions within its territory to do likewise.

f) When civil emergency personnel, contracted firms or personnel, vehicles, equipment or other services from any Signatory are made available to or are employed to assist any other Signatory, all providing Signatories will use best efforts to ensure that charges, levies or costs for such use or assistance will not exceed those paid for similar use of such resources within their own territory.

g) Each Signatory will exchange contact lists, warning and notification plans, and selected emergency plans and will call to the attention of their respective local governments and other jurisdictional authorities in areas adjacent to inter-signatory boundaries, the desirability of compatibility of civil emergency plans and the exchange of contact lists, warning and notification plans, and selected emergency plans.

h) The authority of any Signatory conducting an exercise will ensure that all other signatories are provided an opportunity to observe, and/or participate in such exercises.

Comprehensive Nature

4. This document is a comprehensive arrangement on civil emergency planning and management. To this end and from time to time as necessary, all Signatories shall:

a) review and exchange their respective contact lists, warning and notification plans, and selected emergency plans.

b) as appropriate, provide such plans and procedures to local governments, and other emergency agencies within their respective territories.

Arrangement Not Exclusive

5. This is not an exclusive arrangement and shall not prevent or limit other civil emergency arrangements of any nature between Signatories to this arrangement.

a) In the event of any conflicts between the provisions of this arrangement and any other arrangement regarding emergency service entered into by two or more States of the United States who are Signatories to this arrangement, the provisions of that other arrangement shall apply, with respect to the obligations of those States to each other, and not the conflicting provisions of this arrangement.

Amendments

6. This Arrangement and the Annex may be amended (and additional Annexes may be added) by arrangement of the Signatories.

Cancellation or Substitution

7. Any Signatory to this Arrangement may withdraw from or cancel their participation in this Arrangement by giving sixty days written notice in advance of this effective date to all other Signatories.

Authority

8. All Signatories to this Arrangement warrant they have the power and capacity to accept, execute and deliver this Arrangement.

Effective Date

9. Notwithstanding any dates noted elsewhere, this Arrangement shall commence April 1, 1996.

IN WITNESS WHEREOF, the undersigned have signed this Arrangement.

THE STATE OF ALASKA no GOVERNOB

4/4/96

(Date)

THE STATE OF IDAHO lett

GOVERNOR

6

(Date)

THE STATE OF OREGON

THE STATE OF WASHINGTON

GOVERNOR

GOVERNOR

8-12-96

(Date)

APPROVED AS TO LEGAL SUFFICIENCY N General 7-30.96 Date __

7-11-96

(Date)

THE PROVINCE OF BRITISH COLUMBIA

< _ January 30, 1966 our T PREMIER

(Date)

THE GOVERNMENT OF THE YUKON TERRITORY Falruary 16.96 GOVERNMENT LEADER (Date)

ANNEX A

REGIONAL EMERGENCY MANAGEMENT ADVISORY COMMITTEE

TERMS OF REFERENCE

1. <u>PURPOSE</u>

The Regional Emergency Management Advisory Committee was established to promote emergency management coordination and preparedness at regional levels and to complement the work of the Can/US Consultative Group.

2. <u>MANDATE</u>

REMAC provides a forum where members and guests can raise issues and receive advice on emergency preparedness matters.

REMAC encourages and supports preparation and exercising of emergency plans for all members.

REMAC will serve as a regional link to the Can/US Consultative Group.

3. <u>NUMBER OF COMMITTEES</u>

Four REMACs are established to cover the following areas:

- Eastern REMAC:
- In Canada: Regions/Provinces of New Brunswick, Nova Scotia, and Quebec.

In U.S.A.: FEMA Regions I and II, States of Maine, New Hampshire, Vermont and New York.

Central REMAC:

In Canada: Regions/Provinces of Quebec and Ontario.

In U.S.A.: FEMA Regions II and V, States of New York, Pennsylvania, Ohio, Michigan, Wisconsin and Minnesota.

- Prairies REMAC:
- In Canada: Regions/Provinces of Manitoba, Saskatchewan and Alberta.

In U.S.A.: FEMA Region VIII, States of Minnesota, North Dakota and Montana.

• Western REMAC:

In Canada: Regions/Provinces/Territories of British Columbia and Yukon.

In U.S.A.: FEMA Region X, States of Washington, Idaho, Oregon and Alaska.

4. <u>MEMBERSHIP</u> (participation as delegated by respective government agency)

- EPC: Regional Directors
- FEMA: Regional Directors
- Provinces/Territories: Head of Emergency Measures Organization
- States: Head of Emergency Management Agency (EMA)

Non-Representatives of other government departments, industry or academia may be invited on an "AS NEEDED BASIS" and may be part of working groups.

5. <u>MEETINGS</u>

<u>Frequency:</u> One per year or at the call of the Chair.

Duration: One to two days depending on the agenda.

<u>Location:</u> Alternating between countries and regions as decided at the previous conference, but if possible, at least two months before the Can/US Consultative Group meeting.

<u>Chair:</u> Host regional director FEMA/state EMA head or host regional director EPC/provincial EMO head co-chair (provide conference secretarial services).

Committee Secretariat:

The repositories for committee documentation are in Washington and Ottawa. Copies of documents will also be held at regional level for convenience. This would provide for systematic circulation of important information to Can/US Consultative Group and to other REMACs.

EPC region/FEMA region directors are responsible for holding minutes of meetings, assisting in the formulation of meeting agendas and identifying meeting venues.

<u>Financing:</u> Members and guests make their own financial arrangements for participation.

<u>Reporting:</u> The Chairs of the four REMAC meetings provide their reports to designated Regional Directors for presentation to the Can/US Consultative Group.

7-20-05 Revision

ANNEX B

TO THE PACIFIC NORTHWEST EMERGENCY MANAGEMENT ARRANGEMENT OF 1996 BETWEEN THE GOVERNMENTS OF THE STATE OF ALASKA, THE STATE OF IDAHO, THE STATE OF OREGON, THE STATE OF WASHINGTON, THE PROVINCE OF BRITISH COLUMBIA AND THE YUKON GOVERNMENT

PACIFIC NORTHWEST EMERGENCY MANAGEMENT ARRANGEMENT (PNEMA) IMPLEMENTING PROCEDURES

Article I - Purpose and Authorities

The governments of the State of Alaska, the State of Idaho, the State of Oregon, the State of Washington, the Province of British Columbia, and the Yukon Government are signatories to the Pacific Northwest Emergency Management Arrangement (PNEMA). Article 6 of PNEMA provides: "This Arrangement and the Annex may be amended (and additional Annexes may be added) by arrangement of the Signatories." Pursuant to this provision, the undersigned Signatories hereby enter into this arrangement, which shall be designated as Annex B to PNEMA.

The Pacific Northwest Emergency Management Arrangement Implementing Procedures, hereinafter referred to as the "arrangement" is made and entered into by and among such of the signatories as shall enact or adopt this arrangement, hereinafter referred to as "signatories." For the purpose of this agreement, the term "signatories" may include any or all of: the States of Alaska, Idaho, Oregon, Washington: the Province of British Columbia; and the Yukon Government, all of which entered into the Pacific Northwest Emergency Management Arrangement (PNEMA) in 1996-97 and such other states, provinces and territories as may hereafter become a signatory to PNEMA and this arrangement.

The purpose of this arrangement is to provide for the possibility of mutual assistance among the signatories entering into this arrangement in managing any emergency or disaster when the affected signatory or signatories ask for assistance, whether arising from a natural disaster, accidental or intentional events or the civil emergency aspects of resources shortages.

This arrangement also provides for the process of planning mechanisms among the agencies responsible and for mutual cooperation, including, if need be, emergency-related exercises, testing, or other training activities using equipment and personnel simulating performance of any aspect of the giving and receiving of aid by signatories or subdivisions of signatories during emergencies, with such actions occurring outside actual declared emergency periods. Mutual assistance in this arrangement may include the use of emergency forces¹ by mutual agreement among signatories.

The purpose of these implementing procedures is to provide specific procedures, agreed to by the signatories, for implementing PNEMA. The signatories acknowledge that the signatory states of the United States (Alaska, Idaho, Oregon, and Washington) have adopted the Emergency Management Assistance Compact (EMAC). Nothing in the arrangement or these implementing procedures shall supersede EMAC.

Article II - General Implementation

۰.

Each signatory entering into this arrangement recognizes that emergencies may exceed the capability of a signatory and that intergovernmental cooperation is essential in such circumstances. Each signatory further recognizes that there may be emergencies that require immediate access to outside resources and that procedures need to be in place to request outside resources to make a prompt and effective response to such an emergency because few, if any, individual signatories have all the resources they need in all types of emergencies or the capability of delivering resources to areas where emergencies exist.

The prompt, full and effective utilization of resources of the signatories, including any resources on hand or available from any other source that are essential to the safety, care and welfare of the people in the event of any emergency or disaster, will be the underlying principle on which all articles of this arrangement are understood

¹ Emergency forces include but are not limited to: police/security forces; and fire-rescue (Hazmat/USAR): emergency medical and emergency management services.

On behalf of the signatories, the legally designated official who is assigned responsibility for emergency management is responsible for formulation of the appropriate inter-signatory mutual aid plans and procedures necessary to implement this arrangement and for recommendations to the signatories concerned with respect to the amendment of any statutes, regulations or ordinances for that purpose.

Article III - Signatory Responsibilities

1. <u>Formulate plans and programs</u>. Each signatory will formulate procedural plans and programs for each inter-signatory cooperation areas listed in this section. In formulating and implementing such plans and programs the signatories, to the extent practical, shall:

- A. Review individual signatory hazards analyses that are available and, to the extent reasonably possible, determine all those potential emergencies the signatories might jointly suffer, whether due to a natural disaster, an accidental or intentional event or the emergency aspects of resource shortages;
- B. Initiate a process to review the signatories' individual emergency plans and develop a plan that will determine the mechanism for the inter-signatory cooperation;
- C. Develop inter-signatory prócedures to fill any identified gaps and to resolve any identified inconsistencies or overlaps in existing or developed plans;
- D. Assist in warning communities adjacent to or crossing signatory boundaries;
- E. Protect and ensure delivery of services, medicines, water, food, energy and fuel, search and rescue and critical lifeline equipment, services and resources, both human and material to the extent authorized by law;
- F. Inventory and agree upon procedures for the inter-signatory loan and delivery of human and material resources, together with procedures for reimbursement or forgiveness; and
- G. Provide, to the extent authorized by law, for temporary suspension of any statutes or ordinances that impede the implementation of the responsibilities described in this subsection.

2. <u>Request for assistance</u>. The authorized representative of a signatory may request assistance of another signatory by contacting its authorized representative. These provisions only apply to requests for assistance made by and to authorized representatives. Requests may be verbal or in writing. The authorized representative of signatories will confirm their verbal request in writing within 15 days. Requests must provide the following information:

- A. A description of the emergency service function for which assistance is needed and of the mission or missions, including but not limited to fire services, emergency medical, transportation, communications, public works and engineering, building inspection, planning and information assistance, mass care, resource support, health and medical services and search and rescue:
- B. The amount and type of personnel, equipment, materials and supplies needed and a reasonable estimate of the length of time they will be needed; and
- C. The specific place and time for staging of the assisting party's response and a point of contact at the location.

3. <u>Consultation among signatory officials</u>. There will be frequent consultation among the signatory officials who have assigned emergency management responsibilities, such officials collectively known hereinafter as the International Emergency Management Group, and other appropriate representatives of the signatory with free exchange of information, plans and resource records relating to emergency capabilities to the extent authorized by law.

Article IV - Limitation

Any signatory requested to render mutual aid or conduct exercises and training for mutual aid will respond as soon as possible, except that it is understood that the signatory rendering aid may withhold or recall resources to the extent necessary to provide reasonable protection for itself. To the extent authorized by law, each signatory will afford to the personnel of the emergency forces of any other signatory while operating within its signatory limits under the terms and conditions of this arrangement and under the operational control of an officer of the requesting signatory the same treatment as is afforded similar or like forces of the signatory in which they are performing emergency services. Emergency forces continue under the command and control of their regular leaders, but the organizational units come under the operational control of the emergency services authorities of the signatory receiving assistance. These conditions may be activated, as needed, by the signatory that is to receive assistance or upon commencement of exercises or training for mutual aid and continue as long as the exercises or training for mutual aid are in progress, the emergency or disaster remains in effect or loaned resources remain in the receiving signatory or signatories, whichever is longer. The receiving signatory is responsible for informing the assisting signatory when services will no longer be required.

Article V - Licenses and Permits

Whenever a person holds a license, certificate or other permit issued by any signatory to the arrangement evidencing the meeting or qualifications for professional, mechanical or other skills, and when such assistance is requested by the receiving signatory, such person is deemed to be licensed, certified or permitted by the signatory requesting assistance to render aid involving such skill to meet an emergency or disaster, to the extent allowed by law and subject to such limitations and conditions as the requesting signatory prescribes by executive order or otherwise.

Article VI - Liability

Any person or entity of a signatory rendering aid in another signatory pursuant to this arrangement is considered an agent of the requesting signatory for tort liability and immunity purposes. Any person or entities rendering aid in another signatory pursuant to this arrangement is not liable on account of any act or omission of good faith on the part of such forces while so engaged or on account of the maintenance or use of any equipment or supplies in connection therewith. Good faith in this article does not include willful misconduct, gross negligence or recklessness.

Article VII - Supplementary Agreements

Because it is probable that the pattern and detail of the provision for mutual aid among two or more signatories may differ from that among the signatories that are party to this arrangement, this contains elements of a broad base common to all signatories, and nothing in this arrangement precludes any signatory from entering into supplementary agreements with another signatory or affects any other agreements already in force among signatories. Supplementary agreements may include, but are not limited to, provisions for evacuation and reception of injured and other persons and the exchange of medical, fire, public utility, reconnaissance, welfare, transportation and communications personnel, equipment and supplies.

Article VIII - Workers' Compensation and Death Benefits

Each signatory shall provide, in accordance with its own laws, for the payment of workers' compensation and death benefits to injured members of the emergency forces of that signatory and to representatives of deceased members of those forces if the members sustain injuries or are killed while rendering aid to another signatory pursuant to this arrangement, in the same manner and on the same terms as if the injury or death were sustained within their own jurisdiction.

Article IX - Reimbursement

Any signatory rendering aid to another signatory pursuant to this arrangement shall, if requested, be reimbursed by the signatory receiving such aid for any loss or damage to or expense incurred in the operation of any equipment and the provision of any service in answering a request for aid and for the costs incurred in connection with those requests. An aiding signatory may assume in whole or in part any such loss, damage, expense or other cost or may loan such equipment or donate such services to the receiving signatory without charge or cost. Any two or more signatories may enter into supplementary agreements establishing a different allocation of costs among those signatories. Benefits under Article VIII are not reimbursable under this section.

Article X - Evacuation

Each signatory shall initiate a process to prepare and maintain plans to facilitate the movement of and reception of evacuees into its territory or across its territory, according to its capabilities and powers. The signatory from which the evacuees came shall assume the ultimate responsibility for the support of the evacuees, and after the termination of the emergency, for the repatriation of such evacuees.

Article XI - Implementation

1. This arrangement is effective upon its execution or adoption by any two signatories, and is effective as to any other signatory upon its execution or adoption thereby: subject to approval or authorization by the U.S. Congress, if required, and subject to enactment of any national, state, provincial or territorial legislation that may be required for the effectiveness of the arrangement.

2. Any signatory may withdraw from this arrangement but the withdrawal does not take effect until 30 days after the governor or premier of the withdrawing signatory has given notice in writing of such withdrawal to the governors or premiers of all other signatories. The action does not relieve the withdrawing signatory from obligations assumed under this arrangement prior to the effective date of withdrawal.

3. Duly authenticated copies of this arrangement in the French and English languages and of such supplementary agreements as may be entered into shall, at the time of their approval, be deposited with each of the signatories.

Article XII - Severability

This arrangement is construed so as to effectuate the purposes stated in Article I. If any provision of this arrangement is declared unconstitutional or invalid or inapplicable to any person or circumstances, the validity of the remainder of this arrangement to that person or circumstances and the applicability of the arrangement to other persons and circumstances are not affected.

Article XIII - Inconsistency of Language

The validity of the arrangements and agreements consented to in this arrangement shall not be affected by any insubstantial difference in form or language as may be adopted by the various states, provinces and territories.

||IN WITNESS WHEREOF, the undersigned have signed ANNEX B to the PACIFIC NORTHWEST EMERGNECY MANAGEMENT ARRANGEMENT

THE STATE OF ALASKA GOVERNOR

THE STATE OF IDAHO Mrs. GOVERNOR

THE STATE OF OREGON GOVERNOR

Color Acres Date

/67 Date

THE STATE OF WASHINGTON <u>Christine/Frequise</u> GOVERNOR

Date Gard Set in C fait the teste

THE PROVINCE OF BRITISH COLUMBIA

PREMIER Ì

Date

THE YUKON GOVERNMENT

DE D-PREMIER

.

16 Aug/07 Date

Appendix C – PNEMA Executive Task Force Governance Protocols

GOVERNANCE PROTOCOLS of Pacific Northwest Emergency Management Arrangement Executive Task Force

ARTICLE I – ORGANIZATION

The name of the organization shall be the Pacific Northwest Emergency Management Arrangement Executive Task Force or "the Executive Task Force".

ARTICLE II – PURPOSE OF THE EXECUTIVE TASK FORCE

The Executive Task Force (ETF) is officially installed as a function of the Western Regional Emergency Management Committee (W-REMAC). The purpose of the ETF shall be to formulate and provide policy guidelines and procedures pertaining to the implementation of Annex B of the Pacific Northwest Emergency Management Arrangement (PNEMA). Specifically, the Executive Task Force is tasked to:

1. Promote and facilitate emergency management mutual assistance among the province of British Columbia, Yukon Territory and the states of Alaska, Idaho, Oregon, and Washington.

2. Promote and facilitate emergency management mutual assistance between the countries of Canada and the United States.

3. Provide oversight and direction for the day-to-day operation of PNEMA.

The purpose of these protocols is to provide the basic rules of decorum for conducting the official business of the Executive Task Force for the benefit of all PNEMA Member Jurisdictions. All business of the Executive Task Force or any Special Assignment Task Forces (SATFs) assigned under the authority of the Executive Task Force Chair, will be conducted in accordance with these Protocols and Robert's Rules of Order.

ARTICLE III – EXECUTIVE TASK FORCE REPRESENTATION

The Executive Task Force shall be comprised of personnel duly elected or appointed by representatives of the jurisdictions who have signed Annex B of PNEMA and who are authorized to serve on the Executive Task Force by the director of his or her emergency management organization.

A. Authorized Representatives and Designated Contacts

1. Each Member Jurisdiction shall designate an Authorized Representative(s) and a Designated Contact(s).

2. Authorized Representatives shall be those jurisdiction officials authorized to execute PNEMA documents and obligate jurisdiction resources and funds for purposes of complying

with the PNEMA Laws and Annexes and operating procedures found in the PNEMA Operations Manual.

3. The jurisdiction Emergency Management Agency director or their appointee(s) holds this position. The Designated Contact shall be the individual who is the primary point-of-contact regarding PNEMA administration and operations activities within each Member Jurisdiction, and who is eligible for election or appointment to the Executive Task Force.

4. The Designated Contact must possess a working knowledge of PNEMA operations management, but is not usually authorized to execute the PNEMA Resource Support Agreement (RSA) or obligate jurisdiction resources and funds, unless the Designated Contact is also the Authorized Representative for that jurisdiction.

5. Member Jurisdiction's Authorized Representatives and Designated Contacts shall submit their names, mailing address, office and cellular telephone numbers, or home telephone number, and email address information to the Chair of the PNEMA Executive Task Force.

B. Executive Task Force Authority

1. Each PNEMA Jurisdiction Member agrees to accept all official decisions of the Executive Task Force pending affirmation at the next regular WREMAC annual meeting.

The intention of these protocols is to strengthen the Arrangement to the mutual benefit of all Member Jurisdictions.

ARTICLE IV – MEETINGS

The annual membership meeting of this organization shall be held in conjunction with the annual meeting of W-REMAC. Other meetings may be held as determined by the Chair of the PNEMA Executive Task Force.

The presence of not less than 66 percent of the members, including at least one Canadian province or territory, shall constitute a quorum and shall be necessary to conduct the business of this organization. A quorum as herein before set forth shall be required at any adjourned meeting.

Special meetings of this organization may be called by the Chair when deemed in the best interest of the organization.

ARTICLE V – VOTING

At all meetings, all votes shall be by voice. For any motion to carry the vote in favor of the motion must be unanimous.

ARTICLE VI – OFFICERS

The initial officers of the organization shall be as follows:

- Chair
- Chair-Elect

A. Chair

The duties and responsibilities of the Executive Task Force Chair shall include but not be restricted to the convening and management of all meetings and activities of the Executive Task Force and the International Coordination Group (ICG).

In the foregoing endeavors, the Chair shall be assisted by the members of the Executive Task Force. The Chair shall represent the Executive Task Force as an Ex Officio (non-voting) member of W-REMAC. When the Chair is not present or otherwise unable to perform the duties of the Chair, the Chair-Elect shall perform the duties and responsibilities of the Chair, and when so acting, shall have all the power of, and be subject to the restrictions on, the Chair.

The term of office of the Chair shall be for two years with the Chair's term of office beginning with election at the annual W-REMAC meeting that is held in an even-numbered year.

B. Chair-Elect

The Chair-Elect shall in the event of the absence or inability of the Chair to exercise the office become acting Chair of the organization. The term of office of the Chair-Elect shall be for two years.

C. Chair Rotation

The normal rotation for selection of the Chair-Elect should come in the following order: Washington

Oregon Yukon Territory Idaho Alaska British Columbia

If a member organization is not able to provide a representative for the Chair-Elect position, the Chair-Elect should be selected from the next member in the rotation sequence.

ARTICLE VII – AMENDMENTS

These Protocols may be altered, amended, repealed, or added to by an affirmative vote of all members.

Appendix D – Advanced Team (A-Team) Resource Typing Structure

PNEMA Advance Team (A-Team) Resource Typing Structure

Resource:	PNEAM Advance	Teams (A-Teams)					
Category:	Incident Manage	ment	Kind:	Team	eam		
Minimu	m Capabilities:						
Component	Metric	Type I	Type II		Type III	Type IV	
Personnel	A-Team Leader	1	1				
Personnel	Deputy A-Team Leader	1					
Personnel	A-Team Member	6	4		3	2	
Personnel	National Guard * A-Team Member	2	1		1		
Comments	Experience and Training	Past Deployment Courses: • Understanding and Implementing EMAC • NEMA EMAC A-Team • ICS 100, 200 & 300 • IS 700 & 800 • Recommend IS 701 & IS 703	Past Deployment Courses: • Understanding and Implementing EMAC • NEMA EMAC A-Team • ICS 100, 200 & 300 • IS 700 & 800 • Recommend IS 701 & IS 703	Courses • Under Imple • NEMA • ICS 10 • IS 700	rstanding and menting EMAC & EMAC A-Team 0, 200 & 300 & 800 nmend IS 701 &	Courses: • Understanding and Implementing EMAC • NEMA EMAC A-Team • ICS 100, 200 & 300 • IS 700 & 800 • Recommend IS 701 & IS 703	

Based on EMAC Advance Team (A-Team) Resource Typing Structure – Copyright © NEMA | All rights reserved.

National Guard is not eligible for international deployment.

Appendix E – Mobilization Checklist



MOBILIZATION CHECKLIST

Incident Name/Mission Number:

Your PNEMA mission is:

You are being deployed to the State/Province of:

The deployment location address is:

You are to report to (location and person):

Your scheduled reporting time/date is:

Expected duration of assignment

Expected operating environment, communication protocol, assignment details:

Before Deployment:

- Obtain situational briefing from PNEMA Coordinator and required information from the EOC Supervisor (Assisting State).
 - Obtain travel information from the PNEMA Coordinator. (Assisting State) Flight information (flight #, departure time, airline)
 - Rental car information (reservation #, state contract#, carrier/agency)
 - Hotel (Name, confirmation number, address, phone)

_	ut EMAC credit card (approved on case-by-case basis) from Duty Officers and ate which card was issued: (Last four digits)				
•	Prepare go-kit (Duty Officer) for specific assignment. (If an A-Team member, inventory the PNEMA Go-Kit and sign accountability document if necessary).				
Provid	State Emergency Operations Officer of the destination and expected function. e a cell phone or other contact numbers if known. (Provide copy of the Personnel nation sheet)				
Perfor depart	m communications check with <u>all</u> assigned communications equipment prior to cure.				
	n location and persons to contact at the assigned destination and notify the State ency Operations Officer of this information.				
depart	e all expenditure accountability documents are understood and identified before cure, and are provided to the Assisting State PNEMA Coordinator upon request r availability of the completed reports:				
	Timesheets or other time worked record signed by a Team Leader or other authorized individual, updated daily with actual hours worked				
	Work records documenting tasks completed (i.e. Planning Section Chief, Logistics Section Chief, etc.)				
	Payroll documentation (Assisting State timesheet and copy of paystub)				
	Travel expense reports and copies of travel reimbursement vouchers				
	ORIGINAL receipts for all expenses, including use of the EMAC credit card, with copies provided to the Assisting State PNEMA Coordinator				
	Copies of hotel receipts, air fare, baggage fees, parking, shuttle, and other authorized and allowable expenditures (meal receipts not necessary, as local per diem rates apply)				
	Copy of travel authorization				
	Copy of Mission Order				
	Copies of other documents evidencing costs incurred				

IF THERE ARE ANY CHANGES TO RESERVATIONS RESULTING IN MODIFICATIONS TO ESTIMATED COSTS, CONTACT THE ASSISTING STATE PNEMA COORDINATOR, AUTHORIZED REPRESENTATIVE, OR DESIGNATED CONTACT IMMEDIATELY FOR INSTRUCTIONS.

Upon Arrival at Deployment Station:

Notify the Requesting State Point of Contact (Name – information on Mission Order) of your arrival at point of assignment and obtain mission briefing. Provide personal contact information for home station in case of emergency.
Notify home state EOC Supervisor and/or State Emergency Operations Officer of your arrival at the point of assignment and provide an estimated date of departure and arrival back to home station.
Perform communications check and confirm contact numbers with home station.
Report to your work area supervisor.
Plan for continued operations, establish work shift to support the operations, report required information and input to A-Team.
Maintain Contact with A-Team to keep them informed of location, mission, and contact information. Establish reporting schedule.
Fill out Personnel Resource Information Sheet and provide to A-Team.
Maintain timesheets or other time worked record signed by a Team Leader or other authorized individual, updated daily with actual hours worked
Maintain a folder for all ORIGINAL receipts for all expenses, including use of the PNEMA credit card (label receipts as expenses occur for ease in reference)

A-Team Specific Checklist Items:

- Check in with requesting state POC (i.e. PNEMA Authorized Representative or Designated Contact) and obtain specific information pertaining to the resources currently needed.
- Attend Requesting State operations briefings.

Establish computer interface within State EOC.
Obtain latest press releases.
Obtain and read the daily Action Plan and Situation Reports.
Attend Incident Action Plan meetings.
Participate in conference calls as scheduled.
Plan for continued operations, establish work shift, and insure that your schedule is posted at your assigned workstation.
Maintain every other day contact with deployed PNEMA assets within your Area of Operations. Transfer the data from the PNEMA Personnel Information Form onto the PNEMA Deployed Personnel Tracker for this purpose.
Maintain contact with assisting states on a regularly scheduled basis to keep them informed of personnel status and update contact information as needed.
As your assignment comes to an end, follow Demobilization Procedure Checklist.
After signing below indicating acknowledgment of this Mobilization checklist, provide a copy of this checklist to the Assisting State PNEMA Coordinator for this deployment.

Printed Name

Date

Signature

Appendix F – Personnel Information Form



PERSONNEL INFORMATION FORM

1.	Last N	ame, First Name:			
2.	Home Address:				
3.	Home	Phone:		Cell Phone:	
4.	Home	Email:			
5.	Emerg	ency Contact 1			
	a.	Name			
	b.	Home Phone:		Cell Phone:	
6.	Emerg	ency Contact			
	a.	Name			
	b.	Home Phone:		Cell Phone:	
7.	Emplo				
	а.	Company/Agency:			
		i. Address:			
		ii. Phone:		Email:	
	b.	Supervisor Name:			
		i. Supervisor Pl		Email:	
8.	Deplo	yment Location/Nam	e:		
	a.	Position/Function:			
	b.	Site Point of Contact	: Name:		
	с.	Site Point of Contact	Phone:	Email:	
	d.	Work Schedule (Day	s/Hours):	-	
	e.	Team Leader Name:			
	f.	Team Leader Contact	Phone:	Email:	

Appendix G – Demobilization Checklist



DEMOBILIZATION CHECKLIST

Mission Number:_____

GENERAL INFORMATION

The A-Team will facilitate all resource releases from an incident after obtaining concurrence from the International Coordination Group (ICG).

	The A-Team will coordinate its release with the respective State/Province's PNEMA
Design	nated Contact.

Resources will be released after the agreed upon tour of duty, or at such time that the Requesting State/Province Emergency Operations Center (EOC) determines a resource is surplus to current missions.

Demobilization activities will be coordinated with the Requesting State/Province EOC and the A-Team.

Resources will not be released unless alternate arrangements are approved.

No resources will demobilize until authorized to do so by the Requesting State/Province.

	The A-Team will evaluate and coordinate transportation requirements with the
State/	Provincial EOC.

	The ICG shall authorize release of an A-Team and return this function back over to
the Re	questing State/Province.

GENERAL GUIDELINES APPLYING PNEMA RESOURCES BEFORE LEAVING THE REQUESTING STATE/PROVINCE

_	

No resource will be release without the approval of the A-Team.

	No resources will be released without having a minimum of eight	(8) hours off-shift
for R&	R, unless specifically approved in advance by the A-Team.	

All resources must be able to return to their home duty station prior to 2200 hours (10:00 p.m.) unless specifically approved in advance by the A-Team.

The A-Team will attempt to debrief all personnel assigned to the incident prior to departure. The debriefing will include:

Confirmation of travel arrangements.

Review of individual responsibilities for demobilization.

Ensuring any issued equipment for the incident is returned and all documentation is completed and submitted as required.

COMMON RESPONSIBILITIES

Safety of all personnel is paramount during demobilization.

All personnel shall follow the procedures established in the PNEMA Operations Manual and set forth in this checklist.

The PNEMA Personnel Demobilization Form and all other even required documents (i.e. ICS Form 221) should be used to demobilize personnel and redeploy back to their home duty station.

THE A-TEAM SHALL

Approve demobilization plans.

Ensure coordination and reporting of, demobilization activities with federal authorities and other member state of the Arrangement.

Prepare and execute demobilization plan in coordination with Requesting State/Province authorities.

Submit proposed release of resources for ICG approval.



Debrief all PNEMA personnel prior to release.

Use Personnel Demobilization Form and review other PNEMA documents (Personnel Information Form, RSAs, etc.) to ensure all resources are accounted for and properly demobilized.

Provide final Situation Report to the ICG for approval to close-out operations prior to departure.

Debrief Requesting State/Province personnel, complete and submit all demobilization documents and return PNEMA operations over to Requesting State/Province with approval from the ICG.

Gather all hard copy and electronic PNEMA documents and mission records and ensure they are sent to the ICG (Mailing Address Needed).

ALL DEPLOYED PERSONNEL AND/OR RESOURCES SHALL

Make contact with A-Team for debriefing and other demobilization instructions as necessary.

Advise the A-Team of method of travel, point of departure, destination, and estimated time of arrival at home station.

Return any equipment check out for use during the deployment.

Submit any documentation as needed or requested by the A-Team and the Requesting State/Province.

Notify the A-Team, Requesting State/Province of safe arrival at home station upon return.

Complete and submit a brief trip report with lessons learned and recommendations to the ICG upon arrival at home station.

Appendix H – Demobilization Roster



PNEMA PERSONNEL DEMOBILIZATION ROSTER							
Event Name:	Mission #:						
Name	Home State/Province	Date to be Released	Travel Home (Date/Time)	Mode of Transportation	ETA Home (Date/Time)	Home Contact Phone Number	Comments

PNEMA Personnel Demobilization Roster

Appendix I – Resource Support Agreement (RSA)

PNEMA RSA INSTRUCTIONS:

Each "Tab" of this Excel Worksheet is a Section of the PNEMA RSA. Please read the instructions carefully. Hover over the **RED** triangles in the **BLUE** cells for instructions pertaining to that Section.

Currency values are to be calculated according to the exchange rate of the Assisting State at the time of RSA execution

Section I: Completed by Requesting State/Province

1 Authorized personnel (In state/province or out of state/province) completes Section I of the PNEMA RSA Form.

Section II: Completed by the Assisting State/Province

1	Authorized personnel completes all parts of the PNEMA Form RSA Section II (including detailed cost estimate) with input provided by potentially deploying agency or jurisdiction.
2	Section II of the PNEMA RSA is signed by a PNEMA Authorized Representative in the Assisting state/province.
3	The Excel sheet does contain formulas for the cost estimate section. If a formula is lost within the form, a new form can be downloaded or a PNEMA Designated Contact can assist with corrections.
4	Print areas can be adjusted under "view", Page Break Preview, by dragging the blue line to the end of the desired print area.
5	Approval of Mission Estimates
**	Ensure insurance rules for government vehicles crossing borders are addressed, as well as additional mileage and any tolls or ferry costs
**	Ensure the Canadian Two Tier overtime system is addressed and included in Personnel Calculations

Amendments:

-	When either party (Requesting state/province or Assisting state/province) determines the RSA requires
Û	amendment, all Sections must be updated and completed.
*	Please follow all instructions given in each section (above).
+	The amendment number - version of how many times it has been amended must be recorded in
^	sequential number. Example: Amendment Number: 1, 2, 3, 4, etc.

	Pacific Northwest E	Emergency Management Arrangement (P	NEMA)							
	Interstate	/Province Mutual Aid Request	t							
(Const)		Form RSA								
PNEMA	Type or p	Type or print all information except signatures								
		TED BY THE REQUESTING STATE/	PROVINCE							
Select Exercise or Event:		New or Amendment								
Date:		Assisting State								
Event										
Resource Requested										
Requesting State										
Mission Description										
Resource Description										
Mission Type/Source:		Type/Status								
NIMS Type:										
Job Position Qualification:										
Date to Report for Duty:		Demobilization Date:								
Working Conditions										
Comments:										

Living Conditions:	Select One
Comments:	
Logistics Comments	
Health and Safety Concerns	
	No Safety or Health Concerns
	Immunization or Vaccinations are suggested to deploy
	Environmental Hazards Exist Personal Protective Equipment Needed
Safety Concerns and Comments	

Office of Assistance

Tracking Information

Assisting State Tracking Number		Assisting Agency							

Mission Timeframe

Mission Start Date	Date Arriving in Requesting State	
Demobilization Date	Mission End Date	
Duty Length		

Mission and Resource Description

Mission Description	
Resource Description	
NIMS Type:	
Job Position Qualification:	
Equipment Requirements	

Equipmen Rehabilita	t Maintenance &								
Requireme									
Space and									
Requireme									
Limiting Fa									
	ogistical Support								
	on/Licenses								
Personnel	Rotation								
Requireme									
Requirem									
Total Miss	ion Estimated Cost	s							
Travel									
Personnel									
Equipmen	t								
Commodit	ties								
Other									
EST. TOTAL									
	Assigned to								
Mission									
Travel			1						1
Personal V	/ehicle Cost			Rent	al Car Costs		Gvt. Ve	hicle Costs	
	. .						Meals a	nd Tips (Per	
Air Travel	Costs			Meals and	d Tips (Receipts)			Diem)	
				incuis uni				ment and	
Lodging				Parking Fees				portation	
Identify ar	ny transportation				king rees		mana	portation	
requireme									
Personnel	Costs								
			Fringe						
Name/Pho	one/Email		Benefit	Reg. Hours					
		Reg. Salary	Hourly	Worked Per	OT Salary Hourly	OT Hourly Worked		Total Daily	Total Mission
		Hourly Rate	Rate	Day	Rate	Per Day	# Days	Cost	Cost
Commodi	ty Costs								
connou							Cost Per		
ID	Commodity Descr	iption					Item	Quantity	Total Cost
								Quantity	
Equipmen	nt Costs	1							
				Cost Per					
ID	Equipment Descip	otion		Item	Qty.	Rate Per Day	Qty.	# Days Used	Total Cost
<u></u>					1		•		•
Other Cos	sts								
				Cost Per					
ID	Othe	r Description		Item	Qty.	Rate Per Day	Qty.	# Days Used	Total Cost
		ature below o	ertifies that	information of	contained herein a	ccurately represents to	o the best of	their knwowle	edge, the offer of
assistance	e at this time			1					
Name	e of PNEMA Autho	rized Represe	ntative:						
Signatu	ure of PNEMA Auth	orized Repre	sentative						

SECTION I	TRAVEL B	EXPENSE ESTIMAT	TES - ASSISTING S	TATE/PRO	OVINCE
Req. State-Province Mission TN #:		#REF!	Asst. State-Province Mission TN #:		0
Travel Costs:					
	Inse	ert total costs from each	travel category below.		
Total Personal Vehic	ele Expenses:	\$-	Total Rental V	ehicle Total Expenses:	
Total Governmental Vehic	ele Expenses:		Total Air Trave	I Expenses:	\$-
Total Da	aily Per Diem:	\$-	Other (Provide det	tails below):	
٢	Total Lodging:	\$-	Total Parking Fee	Expenses:	\$-
Total Shipment and T	ransportation Expenses:		Total Travel Co	osts from all Categories:	\$-
Identify Transportation Re	equirements fo	or each traveler under th	nis request below to ensu	ire travel cos	st estimate accuracy.

SE	CTION I	EQUIPME	ENT EXPENS	E ESTIMATES - ASSISTING	STATE	E/PROVINCE	
Req. State-Province Mission TN #:		#REF! Asst. State-Province Mission TN #:			0		
Equipmen	t Costs:						
Total Equip	ment Cost:			\$			-
Total Numb Equipment	er of Fuel C	onsuming		Total Number of Non-Fuel Consuming Equipment			
Enter Equi	ipment Cos	st Details B	elow:				
		E	quipment Desc	criptions:		Cost:	
1						\$	-
2						\$	-
3						\$	-
4						\$	-
5						\$	-
6						\$	-
7						\$	-
8						\$	-
9						\$	-
10						\$	-
11						\$	-
12						\$	-
13						\$	-

			SECT	Ion I: Per	RSONNEL	EXPENS	E ESTIMA	TES - AS	SISTING S	STATE/PI	ROVII	NCE							
Req. State	Province Mission TN #:		#REF!		Asst. State-	Province Mi	sion TN #:		\$										-
Personnel	Estimated Costs:																		
Total Perso	nnel Estimated Costs:	\$	-	Total # of Per	sonnel on Mis	sion (Calculat	ed from entrie	s on Personne	el worksheet):										0
Enter all per	er all personnel details below as indicated. SECTION II: TO BE COMPLETED BY THE ASSISTING STATE																		
				SE	CTION II: T	O BE CON	IPLETED B	Y THE AS	SISTING S	TATE									
			Detail for Per	sonnel cost	S (adjust print	area by drago	ing the blue li	ne below to a		the number (of perso	nnel e	ntered).						
Enter a "1" on each line for deploying personnel	Last Name, First Name:	Phone:	E-Mail:	,	Benefit Hourly Rate	day	Salary Hourly Rate	Houriy Rate	# of Overtime Hours worked per day	(lavel)		µlar ∕Cost	Total Regular Hourly Fringe	Hourly Cos	t Ho	ourly Fringe	IOLAI DAI	,	 lission Cost
EX	EXAMPLE	EX	EX	\$ 20.00	\$ 6.00	8	\$ 30.00	\$ 9.00	4	16	2,	,560	768	1,92	0	576	\$ 3	364.00	\$ 5,824.00
											\$	-	\$-	\$ -	Ý	-	\$	-	\$
											\$	-	\$-	\$ -	\$		\$	-	\$ -
											\$	-	\$-	\$ -	\$		\$	-	\$ -
											\$	-	\$-	\$ -	\$	-	\$	-	\$ -
											\$	-	\$-	\$ -	\$	•	\$	-	\$ -
											\$	-	\$ -	\$ -	\$	-	\$	-	\$ -
											\$	-	\$ -	\$ -	\$	-	\$	-	\$ -
											\$	-	\$ -	\$ -	\$	•	\$	-	\$ -
											\$	-	\$ -	Ş -	\$	-	\$	-	\$ •
											\$	-	\$-	Ş -	\$	-	\$	-	\$ •
											\$	-	\$-	Ş -	\$	-	\$	-	\$ -
											\$	-	\$ -	Ş -	\$	-	\$	-	\$ •
											\$	-	\$ -	Ş -	\$	-	\$	-	\$
										-	\$	-	\$ -	\$ -	\$	-	\$	-	\$
											\$	-	\$ -	\$ -	\$	-	\$	-	\$ -
											\$	-	\$ -	\$ -	\$	-	\$	-	\$ -
											\$	-	\$-	\$ -	\$	-	\$	-	\$ -

teq. State-Province lission TN #:						
Commodity Costs:						
otal Commodity Costs:	\$	-				
Inter Commodity Cost Details Be		Cast				
Cor	nmodity Descriptions:	Cost:				
1		\$ -				
2		\$ -				
3		\$ -				
4		\$ -				
5		\$ -				
6		\$ -				
7		\$ -				
8		\$ -				
9		\$ -				
10		\$ -				
11		\$ -				
12		\$ -				
13		\$ -				
14		\$ -				
15		\$ -				

5	SECTION	I: OTHER EXPENSE ESTIMAT	ES - ASSISTING	STATE/P	ROVINCE	
Req. State- Mission TN			st. State-Province ssion TN #:			
Other Esti	mated Cos	sts:				
Total Othe				\$		-
Enter Othe		ails Below:				
Other Cos	its:				0	
		Other Descriptions:			Cost:	
1						0.00
2						0.00
3						0.00
4						0.00
5						0.00
6						0.00
7						0.00
8						0.00
9						0.00
10						0.00
11						0.00
12						0.00
13						0.00
14						0.00
15						0.00

PNEMA

Interstate/Province Mutual Aid Request

Form RSA

PNEMA		Type or	print all information exce	pt signature	S	
RSA SE	ECTION II:	TO BE COMPL	ETED BY THE ASSIST	TING STAT	E/PROVIN	ICE
Select Exercise or Event: :			New or Amendment			
Date			Assisting State			
Event						
Mission						
Mission Description:	`					
Resource Description:						
Mission Timeframe						
Mission Start Date:						
Demobilization Date:						
Duty Length:						
Cost Estimate						
Total Costs Estimate:						
The Requesting PNEMA Authorize 1 for the above referenced mission		ntative certifies t	he review and acceptanc	e of the offe	er of assista	ance contained in RSA Section
Name of PNEMA Authorized Representativ	re:					
Signature of PNEMA Authorized Represen	tative:				Date:	

Appendix J - Authorization to Proceed



STATE OF WASHINGTON MILITARY DEPARTMENT EMERGENCY MANAGEMENT DIVISION MS: TA-20 Building 20 Camp Murray, Washington 98430-5122 Phone (253) 512-7000 • FAX (253) 512-7200

AUTHORIZATION TO PROCEED

[Date]

[Jurisdiction]

Subject: [PNEMA] Mission Number [enter state mission number], WMD Contract Number [enter contract number]; ATTACHMENT [enter attachment number]

Dear [Signatory's Title and Name]:

Enclosed you will find a copy of the executed PNEMA Deployment Attachment Number [enter attachment number] to the Military Department Contract Number [enter contract number]. Pursuant to this document, you are authorized to deploy the identified resources for the [PNEMA] mission number identified in the Attachment no earlier than [Date] at [Time].

Your [Task Force, Strike Team or Single Resource] is assigned to [Receiving State] as [Name of Task Force, Strike Team or Single Resource]. Upon arrival to [destination name & address], your [Task Force, Strike Team or Single Resource] must check in with [Name & contact information of receiving state point of contact]. Your [Task Force, Strike Team or Single Resource] must check in with the State Alert and Warning Center at 1-800-258-5990 upon leaving home station, arriving at the deployment site, upon leaving the deployment site at the completion of assignment, and upon arriving back at the home station. Additionally, the [Task Force, Strike Team or Single Resource] must check in with the State Alert and Warning Center every day by 10am PST for accountability.

Please remember to complete all Washington State required documentation <u>in addition</u> to any documentation requested by [Receiving State] including, but not limited to, Crew Time Reports or other authorized timesheet, Equipment Shift Tickets, and maintain all itemized receipts for expenses incurred.

If you have any further questions, please do not hesitate to contact the Washington State EMAC/PNEMA coordinator at 1-800-258-5990.

Sincerely,

[NAME] State EOC Supervisor

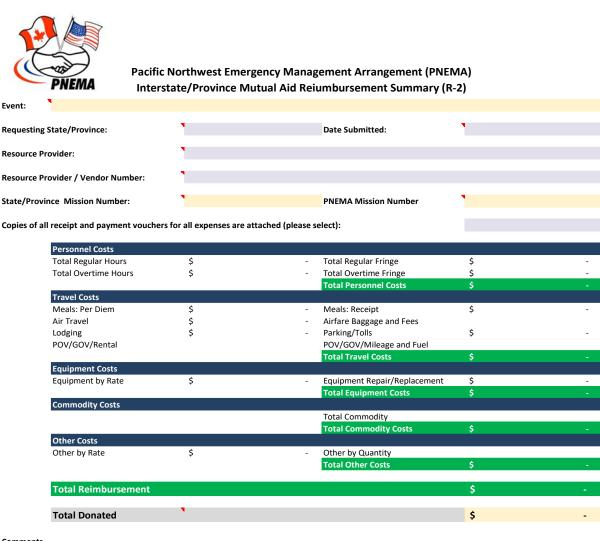
Enclosure

CC: [County/City Emergency Manager] [Association/Regional Coordinator] File

Appendix K - Reimbursement Form R-1

Please complete all fields in gray. Fields in green are automatically calculated.					
Event:					
Submitted to the Requesting State of:	Date:				
By the Assisting State of	Form W-9 Enclosed?				
For Services Specified in REQ-A under the Requesting State Mission Numb	er:				
Copies of Receipts and Payment Vouchers for Each Claim Are Attached:	Yes No				
Personnel Costs					
Regular Time					
Overtime					
Employer Share of Fringe Benefits					
Total Personnel Costs	\$0.00				
Travel Costs					
Air Travel					
Auto Rental/Gas/Mileage					
Lodging					
Government Vehicle Costs					
Meals/Tips					
Total Travel Costs	\$0.00				
Equipment Costs					
Contractual Costs					
Commodities					
Other Costs (Explain in Remarks Section)					
GRAND TOTAL	\$0.00				
Remarks:					
remarks:					
Certified and Authorized by:	Signature:				
Title:	Date:				
-	gory/claim are exact costs expended by the Assisting State to perform the services th this claim will be maintained by the Assisting State for a period of three (3) years w potifying the Assisting State authorized official named herein				

Appendix L - Reimbursement Form R-2



Comments

REIMBURSEMENT PACKAGE CERTIFICATION

By signing below, you the authorized official of the Resource Provider, certifies that the totals for each category/claim represents the actual costs expended in performance of the requested services identified in the resource request and that all expenditures were made in accordance with the Resource Provider's pre-existing policies. You also certify that all accompanying support to the claim is source documentation and shall be considered accurate and complete.

Certified and Authorized By:

Print Name

Title

Date

Signature

Appendix M - Post Deployment Survey

PNEMA Post Deployment Survey					
Name or State/Province Represented:					
Mission Name/Number:					
Mission Description:					
Resource Type Requested/Provided:	Equipment Personnel				
State/Province Role in Deployment:	Requesting State/Province Assisting State/Province				
Three Successfully Executed Processes:	1. 2. 3.				
Three Improvement Opportunities:	1. 2. 3.				
Comments:					

Appendix N – PNEMA Authorized Representatives and Designated Contacts

Alaska

Alaska Division of Homeland Security & Emergency Management

Mailing P.O. Box 5750 JBER, AK 99505-5750 Primary SEOC (907) 428-7100 Iridium (480) 512-6745

Authorized Representatives

Bryn Fisher, Director Tel: (907) 428-7062 Mob: (907) 240-6043 <u>b.fisher@alaska.gov</u>

Mark Roberts, Incident Commander/Manager SEOC

Tel: (907) 428-7016 Mob: (907)230-6483 <u>mark.roberts@alaska.gov</u>

Claude Denver, State Emergency Operations Center Manager

Tel: (907) 428-7090 claude.denver@alaska.gov

Designated Contacts

Christine Stroda, SEOC Logistics Section Chief / EMAC Tel: (907) 428-7061 Mob: (907) 830-4117 <u>brent.nichols@alaska.gov</u>

Bill Dennis, Finance Section Chief Tel: (907) 428-7089 Mob: (907) 351-3318 bill.dennis@alaska.gov

Eva Edwards, Logistics Specialist Tel: (907) 428-7065 Mob: (907) 240-2447 <u>eva.edwards@alaska.gov</u>

Provincial Government of British Columbia

Premier: Honourable John Horgan

P.O. Box 9041
Provincial Government
Victoria, British Columbia
Canada V8W 9E1
Tel: (250) 387-1715 Fax: (250) 387-0087
Email: premier@gov.bc.ca

Minister of Public Safety and Solicitor General: Honourable Mike Farnworth

P.O. Box 9041 Provincial Government Victoria, British Columbia Canada V8W 9E2 Tel: (250) 356-2178 Email: PSSG.Minister@gov.bc.ca

Deputy Minister: Rebecca Denlinger

PO Box 9850 STN Provincial Government Victoria, British Columbia Canada V8W 9T5 Tel: (250) 250 953-3689 Fax: N/A Email: Becky.Denlinger@gov.bc.ca

Legal Contact: Katherine Dann, Barrister and Solicitor

Ministry of Justice 4th Floor - 1001 Douglas Street Victoria, British Columbia Canada V8W 9J7 Tel: (250) 356-8820 Fax: (250) 356-9264 Email: Katherine.Dann@gov.bc.ca

Emergency Management BC <u>Authorized Representative(s)</u> Robert Turner, Assistant Deputy Minister

Emergency Management British Columbia P.O. Box 9201, Stn Prov Govt Victoria, British Columbia Canada V8W 9J1 Tel: (250) 952-5023 Cel: (250) 208-6698 Fax: (250) 952-4871 Email: robert.turner@gov.bc.ca Chris Duffy, Executive Lead EMBC Programs Emergency Management British Columbia P.O. Box 9201, Stn Prov Govt Victoria, British Columbia Canada V8W 9J1 Tel: (250) 952-4544 Cel: (250) 361-5234 Fax: (250) 952-4871 Email: chris.duffy@gov.bc.ca

Heather Lyle, Executive Director, Planning, Mitigation and Partnerships Emergency Management British Columbia

14292 Green Timbers Way Surrey, British Columbia Canada V3T 0J4 Tel: (604) 586-4358 Cel: (604) 417-5819 Fax: (604) 586-4334 Email: heather.lyle@gov.bc.ca

Stan Bates, Acting Executive Director, Operations Emergency Management British Columbia

P.O. Box 9201, Stn Prov Govt Victoria, British Columbia Canada V8W 9J1 Tel: (250) 952-4278 Cel: (778) 676-2063 Fax: (250) 952-4872 Email: stan.bates@gov.bc.ca

Designated Emergency Contact Provincial Duty Manager via

Emergency Coordination Centre (ECC) Emergency Management British Columbia P.O. Box 9201 Victoria, British Columbia Canada V8W 9J1 Tel: (800) 663-3456 Fax: (250) 952-4888 Email: EMBCPDM@gov.bc.ca

Idaho

Idaho Military Division Idaho Office of Emergency Management

 Mailing
 4040 W Guard St. Bldg. 600 Boise, ID 83705-5004

 Main
 (208) 422-3040

 24 Hour
 (208) 846-7610

 ioememacteam@imd.idaho.gov

Authorized Representatives

Brad Richy, Director Tel: 208-422-3001 Mob: 208-841-8974 brichy@imd.idaho.gov

Karen Wallen, Grants Branch Chief

Tel: 208-258-6518 Mob: 208-515-6287 kwallen@imd.idaho.gov

Designated Contacts

Carlo Fenicottero, EMAC Coordinator Tel: 208-258-6513 Mob: 208-258-1322 cfenicottero@imd.idaho.gov Jared Dick, Recovery Manager Tel: (208) 258-6515 jdick@imd.idaho.gov

Oregon

PNEMA Authorized Representatives, effective 1/10/23 Oregon Department of Emergency Management

Mailing: PO Box 14370 Salem, OR 97309-5062

Physical: 3930 Fairview Industrial Dr. SE Salem, OR 97302

Phone: 503-378-2911 Fax: 503-373-7833

24 hour: 1-800-452-0311 or 503-378-6377, ask for an OEM Duty Officer

Matt Garrett, Interim Director matt.l.garrett@oem.oregon.gov 503-378-3933

Matt Marheine, Preparedness and Response Deputy Director Matt.marhein@oem.oregon.gov 503-378-3434

Stan Thomas, Mitigation and Recovery Deputy Director Stan.thomas@oem.oregon.gov 503-378-3181

Traci Naile, Response Section Manager traci.naile@oem.oregon.gov 503-378-4025

Alaina Mayfield, Preparedness Section Manager alaina.mayfield@oem.oregon.gov 503-378-3233

Stephen Richardson, Mitigation Section Manager

Stephen.richardson@oem.oregon.gov 503-378-3316

Julie Slevin, Recovery Section Manager Julie.slevin@oem.oregon.gov 503-378-2235

PNEMA Designated Contacts Kelly Jo Craigmiles, EMAC / PNEMA Coordinator Kelly.jo.craigmiles@oem.oregon.gov 503-507-3775

Traci Naile, Response Section Manager traci.naile@oem.oregon.gov 503-378-4025

Washington

Washington Military Department Emergency Management Division

Mailing	Building 20, MS: TA-20 Camp Murray, WA 98430-5122
24 Hour	(800) 258-5990
Email	Dutyofficer@mil.wa.gov

Authorized Representatives

Robert Ezelle, Director

Tel: (253) 512-7001 Mob: (253) 720-8333 robert.ezelle@mil.wa.gov

Sharon Wallace, Assistant Director

Tel: (253) 512-7002

Sharon.wallace@mil.wa.gov

Joel Haarstad, Mitigation & Response Section Unit Manager

Tel: (253) 512-7061 Joel.haarstad@mil.wa.gov

Regan Hesse, Chief Financial Officer Tel: (253) 512-8115

Regan.hesse@mil.wa.gov

Designated Contacts

Mark Douglas, Logistics Program Manager Tel: (253) 512-7097 Mob: (253) 666-2757 mark.douglas@mil.wa.gov

Greg F. Glinski, Logistics Coordinator

Tel: (253) 929-4707 Greg.glinski@mil.wa.gov

YUKON

Authorized Representative(s) Paul Moore, Deputy Minister – Community Services Telephone: (867) 456-6512 Fax: (867) 633-7957

Email: Paul.Moore@gov.yk.ca

Dennis Berry, Assistant Deputy Minister – Protective Services

Telephone: (867) 393-7409 Fax: (867) 456-6567 Email: Dennis.Berry@gov.yk.ca

Diarmuid O'Donovan, Director – Emergency Measures Organization

Telephone: (867) 667-5220 Cell (867)332-1239 Fax: (867) 393-6266 Email: Diarmuid.O'Donovan@gov.yk.ca

Designated Contact

Yukon Emergency Measures Organization 60 Norseman Road P.O. Box 2703 Whitehorse, Yukon CANADA Y1A 2C6 Telephone: (867) 667-5220 Fax: (867) 393-6266 Email: emo.yukon@gov.yk.ca

End of Document